



# Lake Verandahs

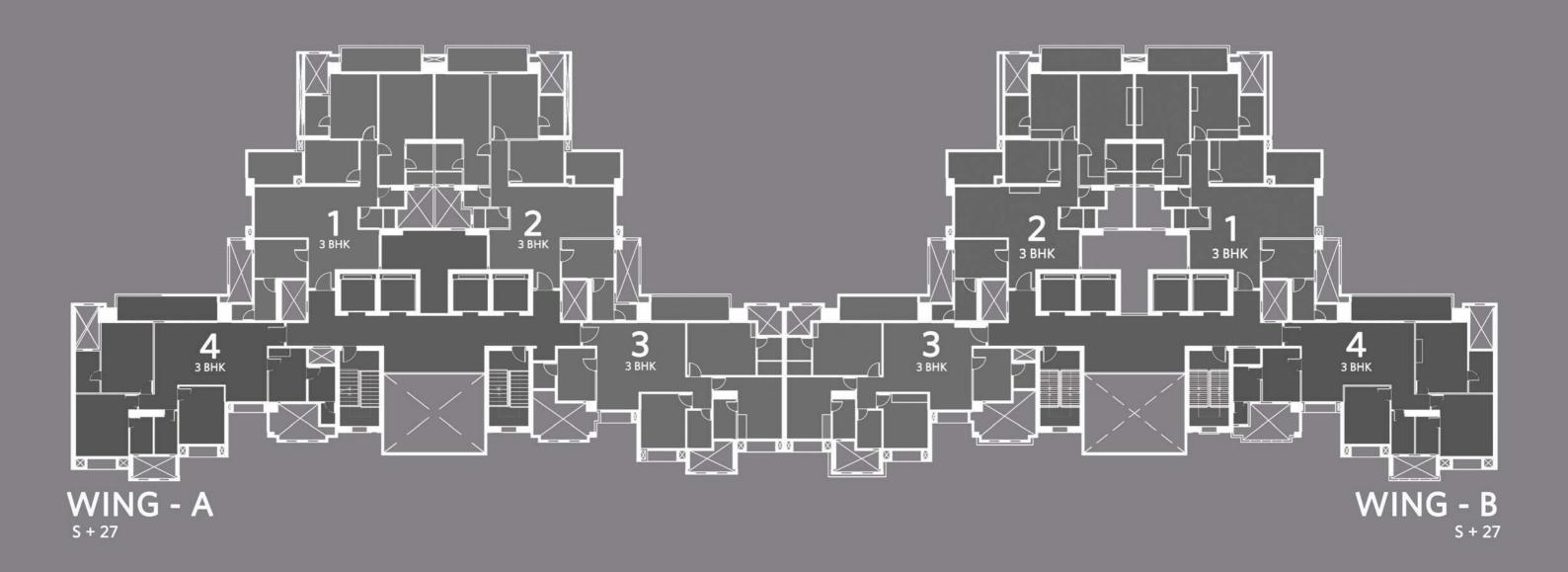
Lake Verandahs is an architectural masterpiece in Bannerghatta. Its magnificent positioning, scale and detailing ensures that it is a landmark tower.



# Lake Verandahs

Key Plan : Typical Floor Plan



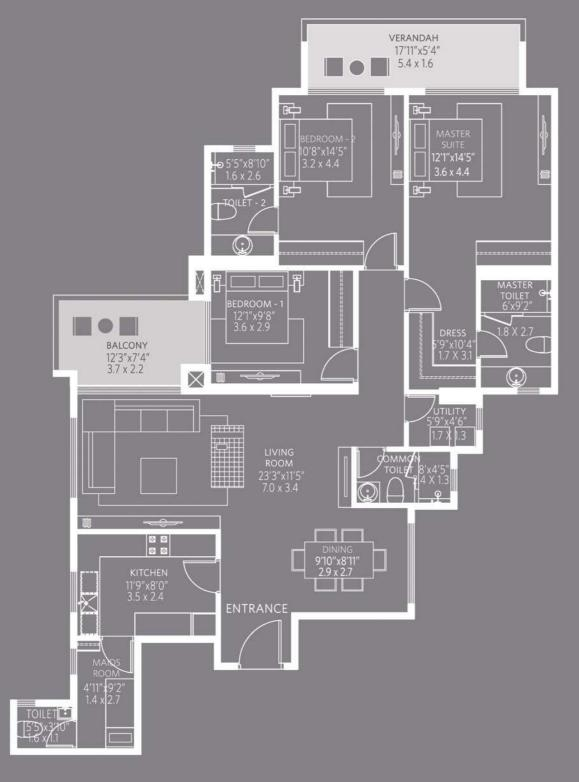


#### WING - A & B

TYPE	FLAT NOS.	AREA(RERA) SQ.FT	AREA(RERA) SQ.MT	DECK AREA SQ.FT	DECK AREA SQ.MT
3 BHK	1 & 2	1395	129.95	183	17.00
3 BHK	3	1205	111.94	96	8.91
3 BHK	4	1313	121.98	123	11.42

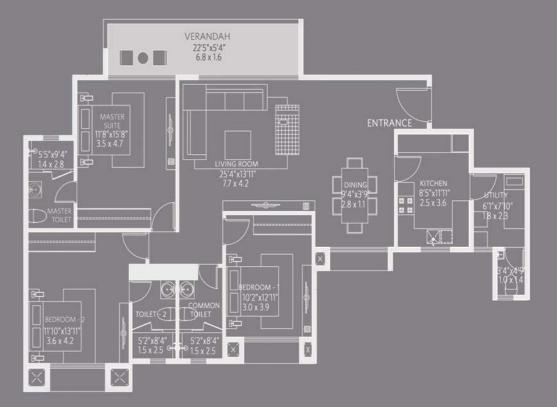
### Lake Verandahs

Typical Floor Plan



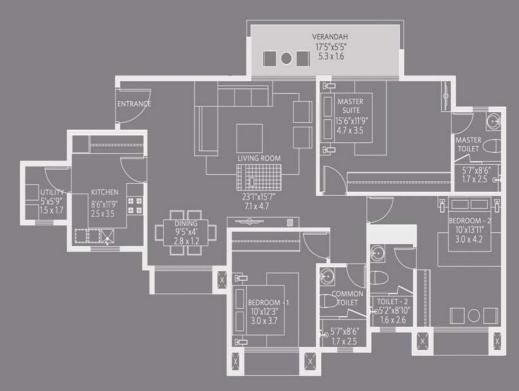
#### CARPET AREA STATEMENT

TYPE	WING	FLAT NOS.	AREA(RERA) SQ.FT	AREA(RERA) SQ.MT	DECK AREA SQ.FT	DECK AREA SQ.MT
3 ВНК	A & B	1 & 2	1395	129.95	183	17.00



#### CARPET AREA STATEMENT

TYPE	WING	FLAT NOS.	AREA(RERA) SQ.FT	AREA(RERA) SQ.MT	DECK AREA SQ.FT	DECK AREA SQ.MT
3 ВНК	A & B	4	1313	121.98	123	11.42



TYPE	WING	FLAT NOS.	AREA(RERA) SQ.FT	AREA(RERA) SQ.MT	DECK AREA SQ.FT	DECK AREA SQ.MT
3 ВНК	A & B	3	1205	111.94	96	8.91





# Club Meadows

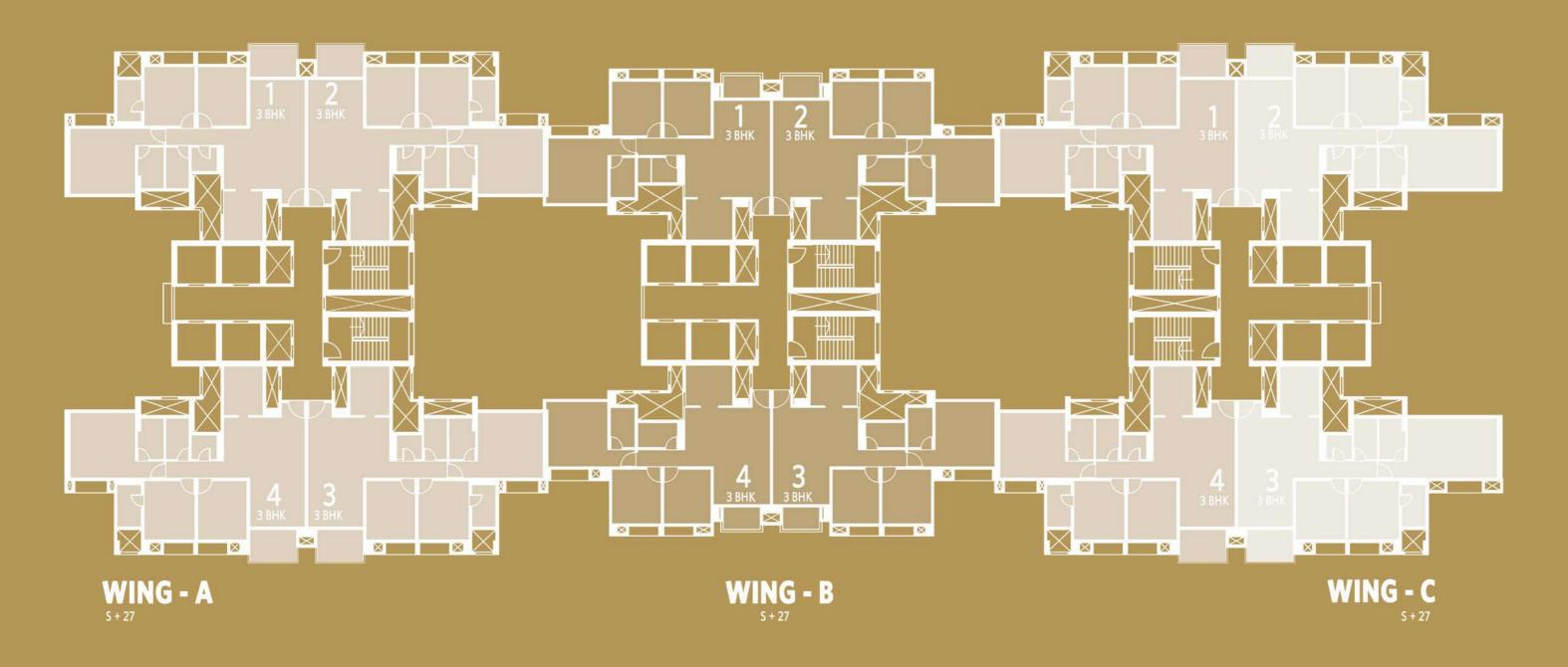
The unique location of Club Meadows provides easy access to recreational facilities. It is the first tower that is closer to the main road and continues to leverage its prominence in the community.



# Club Meadows

Key Plan: Typical Floor Plan





WING - A							
TYPE	FLAT NOS.	AREA(RERA) SQ.FT	AREA(RERA) SQ.MT	DECK AREA SQ.FT	DECK AREA SQ.MT		
3 ВНК	1,2,3 & 4	1102	102.37	61	5.66		

TYPE	FLAT NOS.	AREA(RERA) SQ.FT	AREA(RERA) SQ.MT	DECK AREA SQ.FT	DECK AREA SQ.MT
3 BHK	1,2,3 & 4	940	87.32	31	2.88

******					
TYPE	FLAT NOS.	AREA(RERA) SQ.FT	AREA(RERA) SQ.MT	DECK AREA SQ.FT	DECK AREA SQ.MT
3 BHK	1 & 4	1102	102.37	61	5.66
3 BHK	2 & 3	1160	107.76	61	5.66

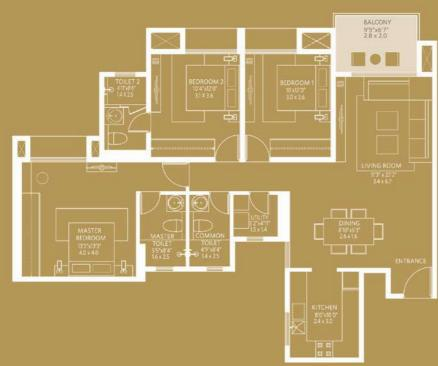
# Club Meadows

#### Typical Floor Plan



#### CARPET AREA STATEMENT

TYPE	WING	FLAT NOS.	AREA(RERA) SQ.FT	AREA(RERA) SQ.MT	DECK AREA SQ.FT	DECK AREA SQ.MT
3 BHK	В	1,2,3 & 4	940	87.32	31	2.88



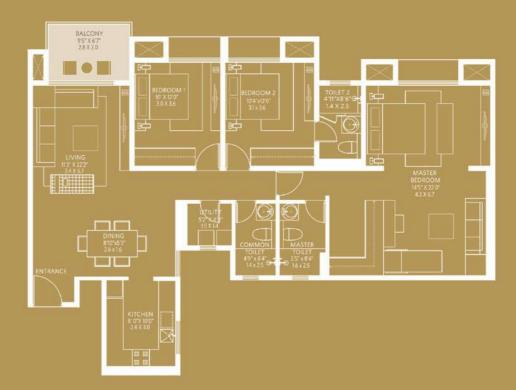
#### CARPET AREA STATEMENT

TYPE	WING	FLAT NOS.	AREA(RERA) SQ.FT	AREA(RERA) SQ.MT	DECK AREA SQ.FT	DECK AREA SQ.MT
3 BHK	А	1,2,3 & 4	1102	102.37	61	5.66
3 BHK	C	1 & 4	1102	102.37	61	5.66



#### CARPET AREA STATEMENT


TYPE	WING	FLAT NOS.	AREA(RERA) SQ.FT	AREA(RERA) SQ.MT	DECK AREA SQ.FT	DECK AREA SQ.MT
3 ВНК	С	2 & 4	1160	107.76	61	5.66



#### CARPET AREA STATEMENT

WING C (FIRST FLOOR ONLY)

TYPE	WING	FLAT NOS.	AREA(RERA) SQ.FT	AREA(RERA) SQ.MT	DECK AREA SQ.FT	DECK AREA SQ.MT
3 ВНК	С	2 & 3	1293	120.12	206	19.13





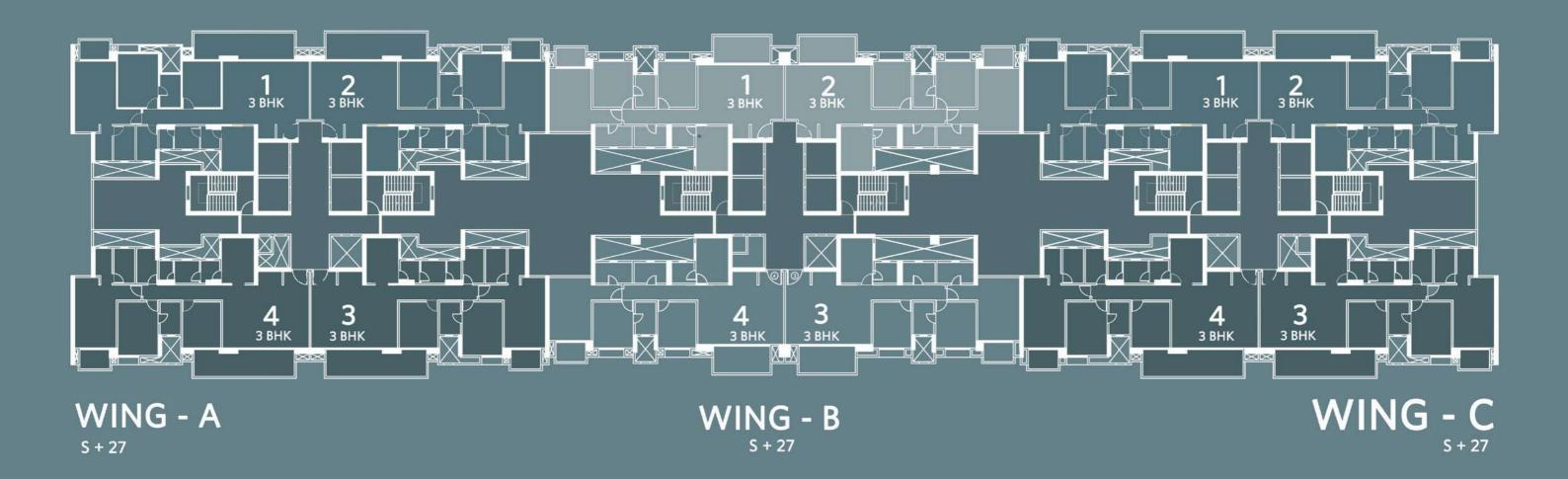
# Hill Crest

Hill Crest has the advantage of being in the proximity to parks and sports facilities. Its accessibility ensures that it is a highly sought-after tower.



Key Plan : Typical Floor Plan





WING - A							
	TYPE	FLAT NOS.	AREA(RERA) SQ.FT	AREA(RERA) SQ.MT	DECK AREA SQ.FT	DECK AREA SQ.MT	
	3 BHK	1 & 2	1435	133.31	217	20.15	
	3 ВНК	3 & 4	1448	134.52	217	20.15	

WING -	В				
TYPE	FLAT NOS.	AREA(RERA) SQ.FT	AREA(RERA) SQ.MT	DECK AREA SQ.FT	DECK AREA SQ.MT
3 BHK	1 & 2	1276	118.54	142	13.19
3 BHK	3 & 4	1289	119.75	142	13.19

W	ING -	С				
Т	YPE	FLAT NOS.	AREA(RERA) SQ.FT	AREA(RERA) SQ.MT	DECK AREA SQ.FT	DECK AREA SQ.MT
3	внк	1 & 2	1435	133.31	217	20.15
3	внк	3 & 4	1448	134.52	217	20.15

# Hill Crest

#### Typical Floor Plan



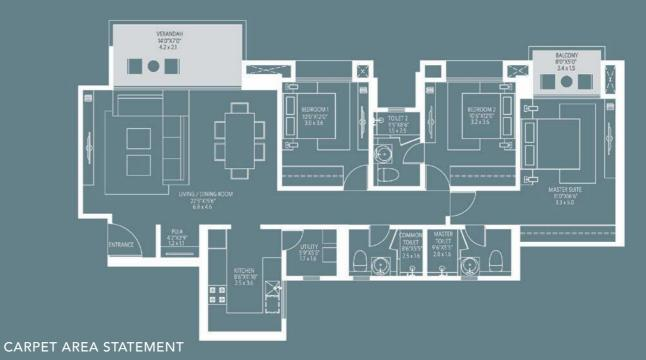
#### CARPET AREA STATEMENT

TYPE	WING	FLAT NOS.	AREA(RERA) SQ.FT	AREA(RERA) SQ.MT	DECK AREA SQ.FT	DECK AREA SQ.MT
3 ВНК	A & C	1 & 2	1435	133.31	217	20.15

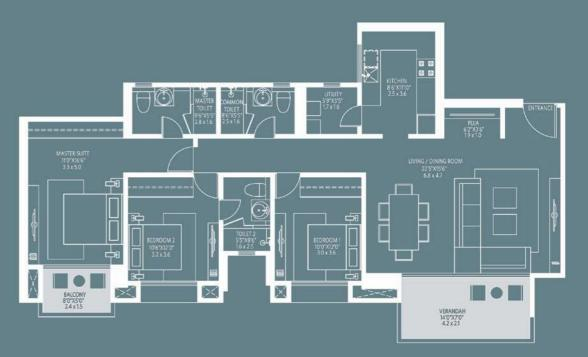


#### CARPET AREA STATEMENT


TYPE	WING	FLAT NOS.	AREA(RERA) SQ.FT	AREA(RERA) SQ.MT	DECK AREA SQ.FT	DECK AREA SQ.MT
3 BHK	A & C	3 & 4	1448	134.52	217	20.15



TYPE	WING	FLAT NOS.	AREA(RERA) SQ.FT	AREA(RERA) SQ.MT	DECK AREA SQ.FT	DECK AREA SQ.MT
3 BHK	В	1 & 2	1276	118.54	142	13.19



TYPE	WING	FLAT NOS.	AREA(RERA) SQ.FT	AREA(RERA) SQ.MT	DECK AREA SQ.FT	DECK AREA SQ.MT
3 BHK	В	3 & 4	1289	119.75	142	13.19





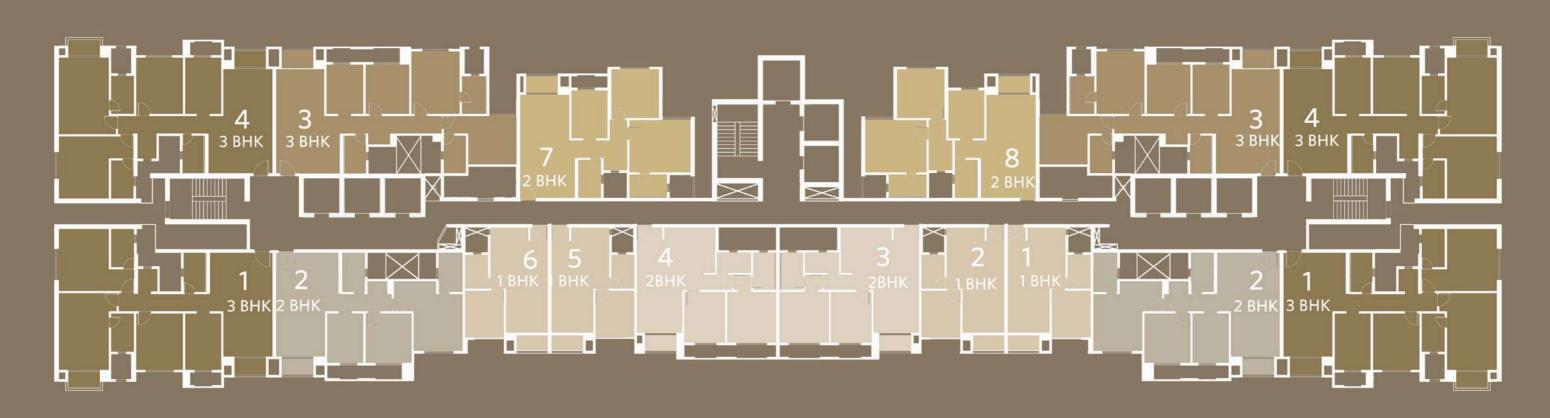
Queensgate is a well-planned modern offering by the House of Hiranandani, with a wide range of 1, 2 & 3 BHK apartment options. It is in the center of the well-planned community.

With easy accessibility and scenic views, Queensgate is a perfect offering for nuclear and large families alike.



Key Plan : Typical Floor Plan





**WING - C** 

WING - B

WING - A

S + 27

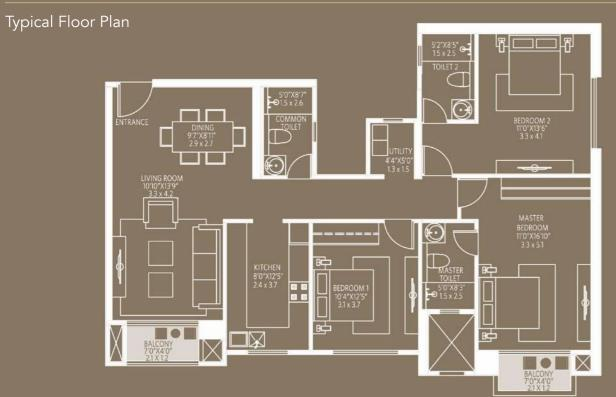
CADDET	A D E A	CTATE	4517
CARPET	$\Lambda D = \Lambda$		M = N + 1

TYPE	FLAT NOS.	AREA(RERA) SQ.FT	AREA(RERA) SQ.MT	DECK AREA SQ.FT	DECK AREA SQ.MT
3 ВНК	1 & 4	1169	109	48	4.46
2 BHK	2	848	79	24	2.23
3 BHK	3	1038	96	24	2.23

#### CARPET AREA STATEMENT

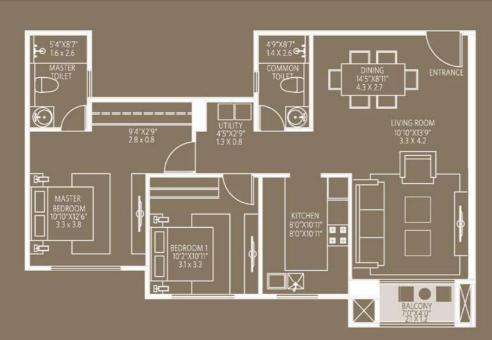
TYPE	FLAT NOS.	AREA(RERA) SQ.FT	AREA(RERA) SQ.MT	DECK AREA SQ.FT	DECK AREA SQ.MT
1 BHK	1, 2, 5 & 6	402	37	24	2.23
2 BHK	3 & 4	678	63	24	2.23
2 BHK	7 & 8	813	76	24	2.23

TYPE	FLAT NOS.	AREA(RERA) SQ.FT	AREA(RERA) SQ.MT	DECK AREA SQ.FT	DECK AREA SQ.MT
3 BHK	1 & 4	1169	109	48	4.46
2 BHK	2	848	79	24	2.23
3 BHK	3	1038	96	24	2.23



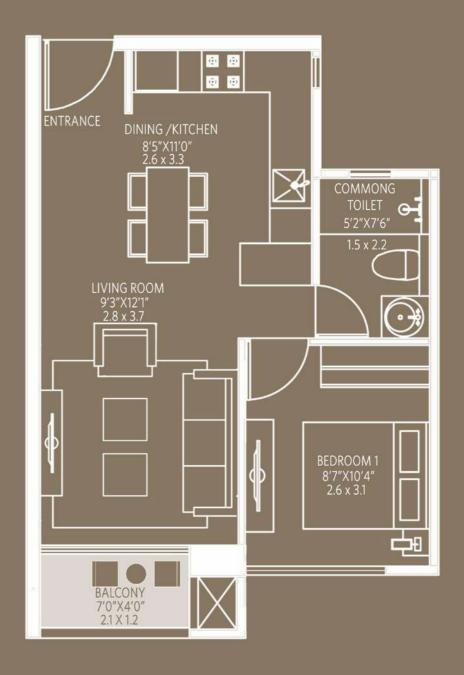
#### CARPET AREA STATEMENT

TYPE	WING	FLAT NOS.	AREA(RERA) SQ.FT	AREA(RERA) SQ.MT	DECK AREA SQ.FT	DECK AREA SQ.MT
3 ВНК	A & C	1	1169	109	48	4.46



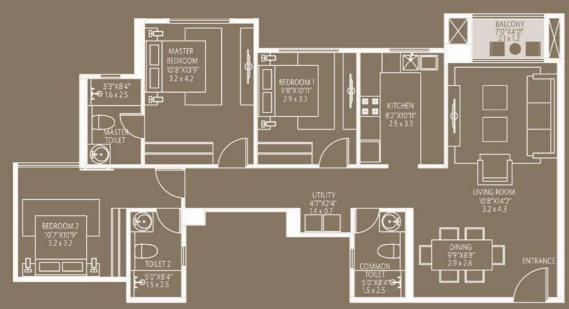
#### CARPET AREA STATEMENT

TYPE	WING	FLAT NOS.	AREA(RERA) SQ.FT	AREA(RERA) SQ.MT	DECK AREA SQ.FT	DECK AREA SQ.MT
2 BHK	A & C	2	848	79	24	2.23



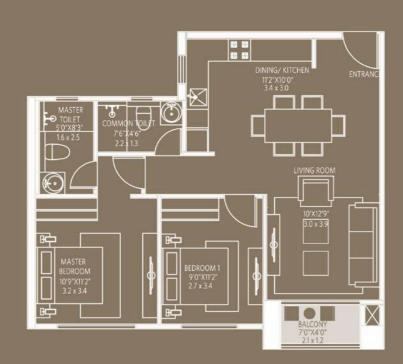
TYPE	WING	FLAT NOS.	AREA(RERA) SQ.FT	AREA(RERA) SQ.MT	DECK AREA SQ.FT	DECK AREA SQ.MT
1 BHK	В	1, 2, 5 & 6	402	37	24	2.23

#### Typical Floor Plan



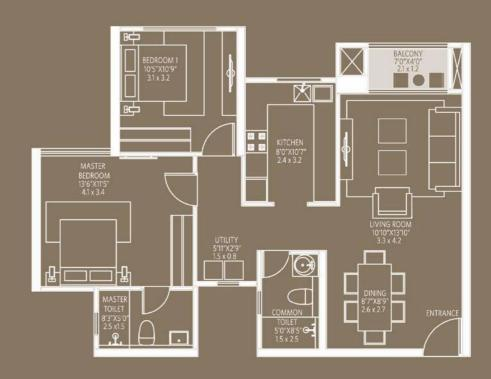
#### CARPET AREA STATEMENT

TYPE	WING	FLAT NOS.	AREA(RERA) SQ.FT	AREA(RERA) SQ.MT	DECK AREA SQ.FT	DECK AREA SQ.MT
3 BHK	A & C	3	1038	96	24	2.23



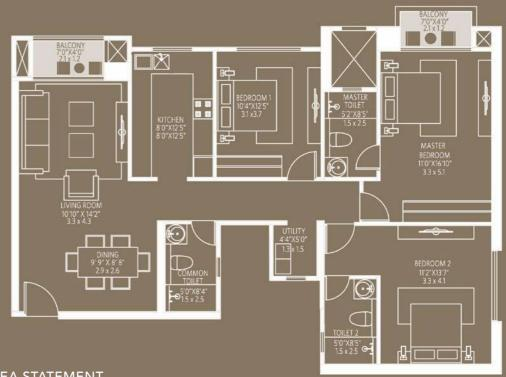
#### CARPET AREA STATEMENT

TYPE	WING	FLAT NOS.	AREA(RERA) SQ.FT	AREA(RERA) SQ.MT	DECK AREA SQ.FT	DECK AREA SQ.MT
2 BHK	В	3 & 4	678	63	24	2.23



#### CARPET AREA STATEMENT

TYPE	WING	FLAT NOS.	AREA(RERA) SQ.FT	AREA(RERA) SQ.MT	DECK AREA SQ.FT	DECK AREA SQ.MT
2 BHK	В	7 & 8	813	76	24	2.23



TYPE	WING	FLAT NOS.	AREA(RERA) SQ.FT	AREA(RERA) SQ.MT	DECK AREA SQ.FT	DECK AREA SQ.MT
3 ВНК	A & C	4	1169	109	48	4.46



Evita, the fifth tower in the integrated community of House of Hiranandani is truly a class apart. The lavishly designed 2, 2.5 & 3 BHK residences come with premium specifications and offer breathtaking views of the city and internal courtyard.

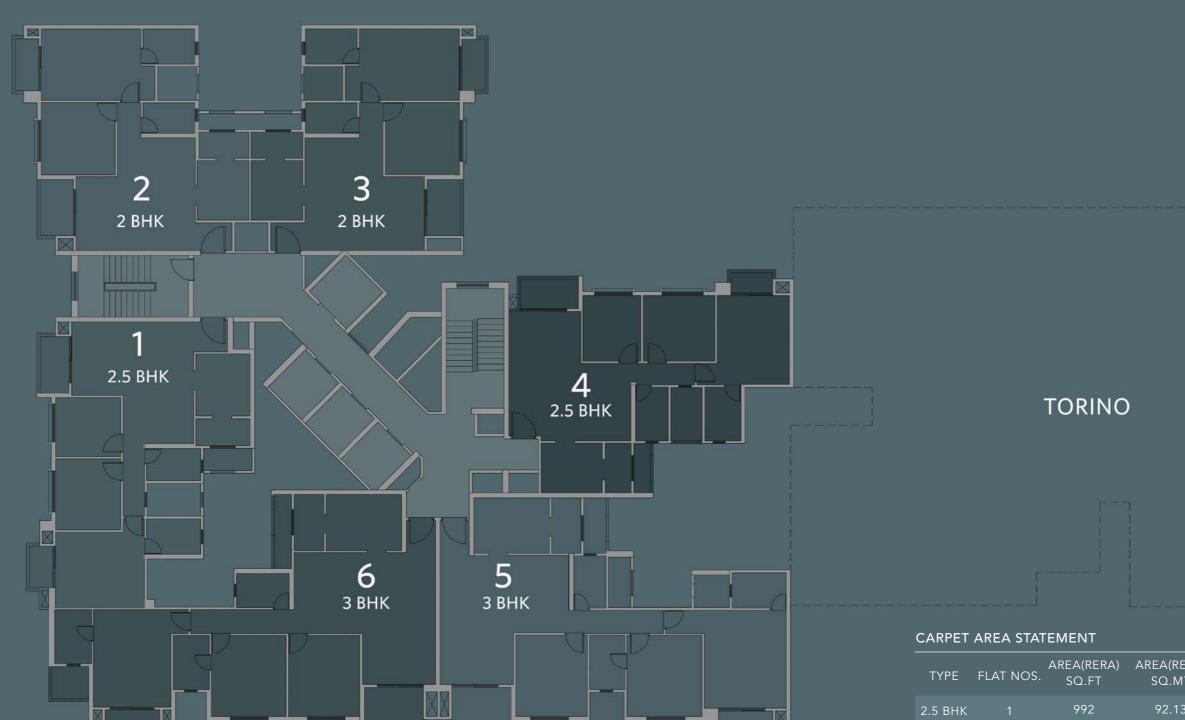
The prime location of Evita ensures seamless connectivity to the major business districts of the city and the scenic Hulimavu Lake.





Key Plan : Typical Floor Plan





**EVITA (S + 18)** 

TYPE	FLAT NOS.	AREA(RERA) SQ.FT	AREA(RERA) SQ.MT	DECK AREA SQ.FT	DECK AREA SQ.MT
2.5 BHK		992	92.13	62	5.76
2 BHK	2	871	80.95	73	6.78
2 BHK	3	872	81.03	73	6.78
2.5 BHK	4	963	89.47	64	5.93
3 BHK	5	1245	115.62	90	8.33
3 BHK	6	1265	117.52	91	8.44

Typical Floor Plan



#### CARPET AREA STATEMENT

TYPE FLAT	ΓNOS. AF	REA(RERA) A SQ.FT	REA(RERA) [ SQ.MT	DECK AREA SQ.FT	DECK AREA SQ.MT
2.5 BHK	01	992.00	92.13	62.00	5.76



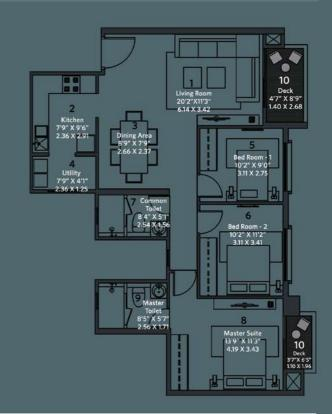
#### CARPET AREA STATEMENT

TYPE	FLAT NOS.	AREA(RERA) SQ.FT	AREA(RERA) SQ.MT	DECK AREA SQ.FT	DECK AREA SQ.MT
2 BHK	02	871.00	80.95	73.00	6.78



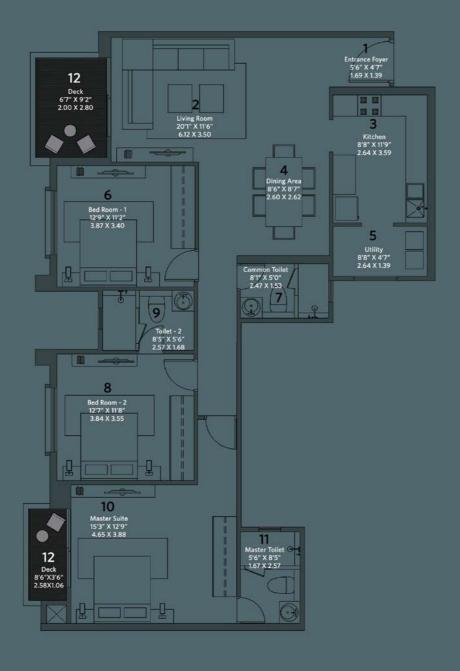
#### CARPET AREA STATEMENT

TYPE	FLAT NOS.	AREA(RERA) SQ.FT	AREA(RERA) SQ.MT	DECK AREA SQ.FT	DECK AREA SQ.MT
2 BHK	03	872.00	81.03	73.00	6.78



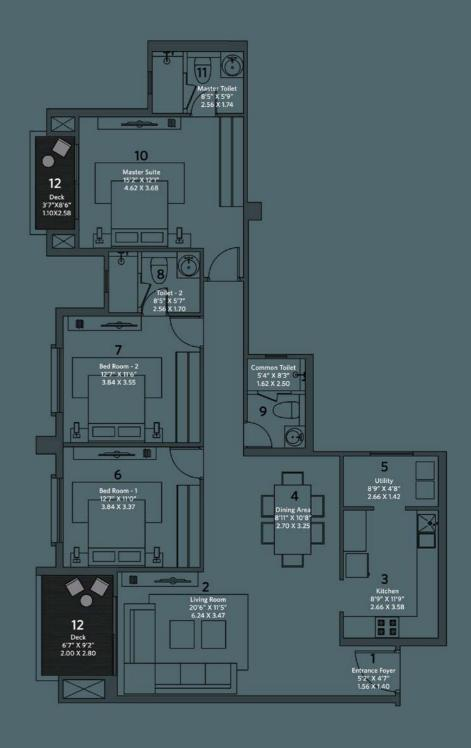
TYPE FL	.AT NOS.	AREA(RERA) SQ.FT	AREA(RERA) SQ.MT	DECK AREA SQ.FT	DECK AREA SQ.MT
2.5 BHK	04	963.00	89.47	64.00	5.93

Typical Floor Plan



#### CARPET AREA STATEMENT

TYPE	FLAT NOS.	AREA(RERA) SQ.FT	AREA(RERA) SQ.MT	DECK AREA SQ.FT	DECK AREA SQ.MT
3 BHK	05	1245	115.62	90.00	8.33



TYPE	FLAT NOS.	AREA(RERA) SQ.FT	AREA(RERA) SQ.MT	DECK AREA SQ.FT	DECK AREA SQ.MT
3 ВНК	06	1265	117.52	91.00	8.44



# Torino

Torino - a perfect address for a well-balanced life!

Smartly designed 1 BHK apartments of Torino play the perfect host to give you an enticing living experience. Fashionably styled and finished with an eye for detail, homes at Torino inspire celebrations.

It is an address that lets you strike the perfect balance between work, life and play.





# Torino

Key Plan : Typical Floor Plan



#### CARPET AREA STATEMENT

TYPE	UNIT	AREA(RERA) SQ.FT	AREA(RERA) SQ.MT	DECK AREA SQ.FT	DECK AREA SQ.MT
1 BHK	1 to 8	395	36.70	24	2.23

# Torino

Typical Floor Plan

