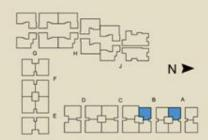
Adarsh Palm Retreat Lakefront Floor Plan

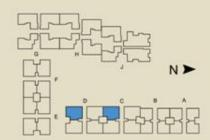






SBUA		CARPETAREA	
SQ.MTS.	SQ.FT.	SQ.MTS.	SQ.FT.
124.58	1341	81.84	882

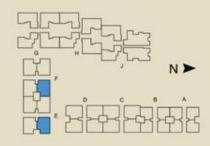






SBUA		CARPETAREA	
SQ.MTS.	SQ.FT.	SQ.MTS.	SQ.FT.
179.77	1935	126.72	1364

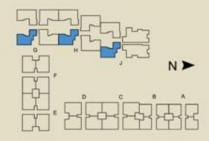






SBUA		CARPET AREA	
SQ.MTS.	SQ.FT.	SQ.MTS.	SQ.FT.
177.91	1915	125.60	1352



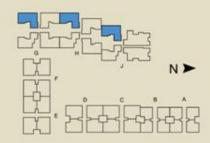






SBUA		CARPET AREA	
SQ.MTS.	SQ.FT.	SQ.MTS.	SQ.FT.
205.5	2212	144.46	1555

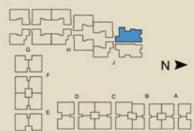








SBUA		CARPETAREA	
SQ.MTS.	SQ.FT.	SQ.MTS.	SQ.FT.
215.07	2315	152.27	1639







SBUA		CARPET AREA	
SQ.MTS.	SQ.FT.	SQ.MTS.	SQ.FT.
271.00	2917	187.20	2015

The furniture/fixtures shown in the floor plans are purely indicative and are not a part of the actual offering.